

JOB NAME: CAT#: TYPE:

APPLICATIONS

This LED Indirect linear luminaire is available in 4' and 8' lengths. Low profile 2.1" height and 7.9" wide features a choice of die-cast end caps (bullnose standard).

The die-formed steel housing is available with solid or perforated bottom, with riveted, heavy duty, die-cast aluminum mounting plates. The end caps are die-cast aluminum and are factory installed. Housing and end caps are standard with our exclusive finish featuring an ultra durable white powder top coat. Custom finishes available.

Individual luminaires come with 2 "bull-nose" end caps factory installed and function as a stand alone luminaire. Luminaires can also be combined in long runs joining together starters, runners and ends. Starters and ends have a single "bull-nose" end cap factory installed. Standard feed points are located at the starter. Feed points can be placed at any of the runners to suit building layout or if required to meet electrical loads on longer runs.

FEATURES & BENEFITS

- 4 ft. 7" x 48" x 2.0"
- 8 ft. 7" x 96" x 2.0"
- Die-cast aluminum ends factory installed, spade style with wing design available
- Mount with 4' adjustable cable (2 for 4' unit or 8' unit, included) Consult factory for longer cables.

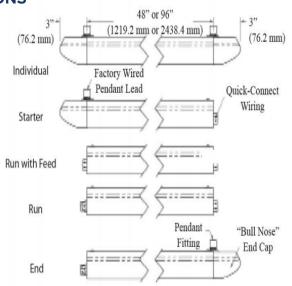
Highest quality long life LED

Double the life expectancy of fluorescent technology

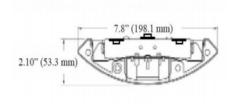
 $_{\rm c}{\rm ETL}_{\rm us}$ Listed

• 5 year warranty

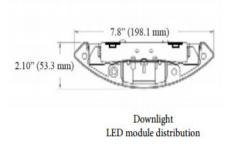
DIMENSIONS







Uplight and Downlight LED module distribution











Dimensions and specifications subject to change without notice.



TYPE: CAT#: **JOB NAME:**

ORDERING

EXAMPLE: LI B 48 LED 57 DMV SL 30 BN

LI	LEC
----	-----

LI			LED				
1. SERIES	2. BODY STYLE	3. LENGTH	4. GEAR	5. DISTRIBUTION	6. WATTAGE/LUMENS	7. DRIVER	8. FINISH
LI LED Linear Indirect	Blank Perforated B Louver S Matte White Lens SD Solid	48 48" 96 96"	LED	Blank Uplight only 2/3 Uplight by wattage, 1/3 Downlight by wattage	### ##################################		WH White (std.) SL Metallic Silver RD Red IN Iron BK Black BZ Bronze

9. COLOR TEMP 10. NOSE(O) ¹		11. HANGING KIT(O) ¹		12. PLUG IN OPTIONS(O) ¹		13. CONFIGURATION			
30 35 40	3000K 3500K 4000K	Blank SP	Bull-nose Spade-nose	H4W	Cable kit with 4' cable & power feed. Cable incl.w/white canopy (3 wire) ² non-dimming	PI1	3 wire harness, including white, black and green	Blank -B -E	Individual Beginner Run Ender Run
50	5000K			H12W	Cable kit with 12' cable & power feed. Cable incl. w/white canopy (3 wire) ² non-dimming	PI2	4 wire harness, including white, black, green and blue for emergen-	-J	Joiner
				H4W5	Cable kit with 4' cable & power feed 0-10V. Dimming. Cable incl. w/white canopy (5 wire)	PI3D	cy battery backup 5 wire harness, includ- ing white, black, green,		
			H12W5	Cable kit with 12' cable & power feed 0-10V Dimming. Cable incl. w/white canopy (5 wire)		violet and gray			

NOTE:

¹O is Optional ²Consult factory for options 4ft cable & 4 ft power feed cable included Bull nose ends are standard. Add SP for spade ends to end of part number

NOTE: Values shown are typical or recorded under standardized conditions at 25°C. Actual performance may vary based on environment or application. Specifications are subject to change without notice. We reserve the right to change design, materials, LED's and finish in any way that will not alter installed appearance or reduce function and performance.







