

JOB NAME: CAT#: TYPE:

## **APPLICATIONS**

Premium quality flanged troffer suitable for drywall, plaster and Z-spline ceilings. Ideal for commercial and industrial buildings requiring general illumination with flanged configurations.

Housing is die-formed and embossed from cold rolled steel for extra rigidity and strength. Finish is high reflectance P3 - Post Powder Paint. Designed for installation in drywall ceilings. Fixtures are installed from below the ceiling and have overlapping trim flanges. Adjustable Uni-Lugs secure the fixture to the ceiling. Listed by and bears UL label. Listed by and bears UL label.

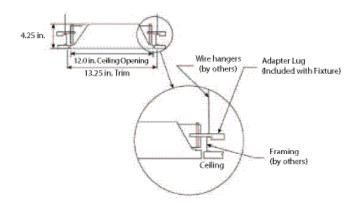


#### **FEATURES & BENEFITS**

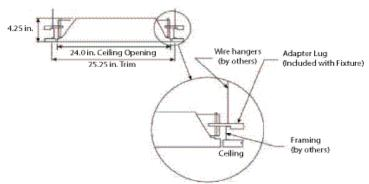
- Technology Post Powder Paint
- > 90% reflectivity
- IC Rated
- · Corrosion and scratch resistant
- Smooth edges for easy handling
- Four adjustable Uni-Lugs for easy installation
- Fixture end flanges are removable for row mounting
- · Joiner channels are included
- Corner hinging for easy insertion and removal of shielding frame
- Flush steel lens frame is screw assembled for easy diffuser replacement
- Housing ends are secured by unique corner interlock and screws
- Metal to metal light leak protection on all four sides of shielding frame
- Equipped with Integral Earthquake Clips
- ETL<sub>us</sub> listed for damp locations for up to 67 Watts

## **DIMENSIONS**

#### RF1x4 Dimensions



## RF2x4 Dimensions







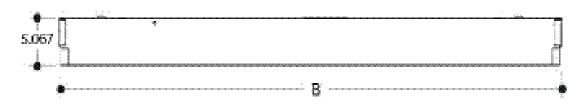




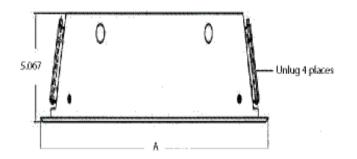
**JOB NAME:** CAT#: **TYPE:** 

## **DIMENSIONS**

# SIDE VIEW



# **END VIEW**



MODEL CONFIGURATION	А	В		
1' × 4'	13 1/4"	50 1/2"		
2' × 4'	25 5/8"	49 3/4"		

ROUGH-IN OPENINGS	А	В		
1' x 4'	11 1/4"	48 1/4"		
2' x 4'	23 1/4"	48 1/4"		











JOB NAME: CAT#: TYPE:

## **ORDERING**

EXAMPLE: RF 24 LED 32 DMV 30 S5

	KF		LED								
1. S	ERIES	2. SIZE	3. GEAR	4.	WATTAGE/LUMENS	5. DRIN	/ER	6. LEN	s	7. CC	DLOR TEMP
RF	Flanged Troffer	<b>14</b> 1×4	LED	32	32W 3450 Lumens	DMV	120-277V Multivolt 0-10V Dimmable	Blank	A12 .100 think lens	30	3000K 3500K
	Holici	<b>24</b> 2x4		48 57	48W 4800 Lumens 57W 5400 Lumens	SDMV	Step dimming	125 156	A12 .125 thick lens A19 .156 thick lens	35 40	4000K
						D347	Multivolt 347VAC 0-10V	CL CL 125	Clear .100 thick lens	50	5000K
						D120	Dimming Triac Dimming	sw	Smooth White .100 thick		
							120VAC	DD	lens Drop Dish Lens		
						D277	Triac Dimming 277VAC	A78	78 Cell (2x4) or 36 Cell (2x2)		

#### 10. LOUVER

Specualr Parabolic Louver (1/2"x1/2"x3/8")
 S7.5 Specular Parabolic Louver (3/4"x3/4"x3/8")

**S1.5** Specular Parabolic Louver (1 1/2"x1 1/2"x1")

W5 White Parabolic Louver (1/2"x1/2"x3/8")





